

# Hip and ridge accessory to give the roof a angled, wooden effect

# Design

The single angle ridge cap is designed to give your roof a angled wooden 'finishing' effect. It is pressed from ALUZINC 185 metal and available a wide range of colour in granules, satin, brilliance finish to comply with the rest of the roofing materials.

A single angle ridge cap is the small version of a normal angle ridge. This accessory is for sealing the top courses of the tiles at the ridge of the roof. It can also be used for the hips of the roof.


# Specifications

357 mm
345 mm
162 mm
0,515 kg
See colour charts

\* The measurements and the weight may vary slightly by the finish that is added to the accessory.

Discos a strallat	700
Pieces per pallet	738
Pieces per row in a pallet	163 (first row: 90)
Number of rows in a pallet	6
Pallet dimensions	1400 x 1100 mm
In boxes?	possible // 30 pieces/box





The single ridge barrel is designed to give your roof a rounded 'finishing' effect. It is pressed from ALUZINC 185 metal and available a wide range of colour in granules, satin, brilliance finish to comply with the rest of the roofing materials.

# **Related products**




# **Specifications**

Length*	400 mm
Usefull length*	380 mm
Width*	180 mm
Weight*	0,515 kg
Colours	See colour charts

\* The measurements and the weight may vary slightly by the finish that is added to the accessory.

Pieces per pallet	738
Pieces per row in a pallet	163 (first row: 90)
Number of rows in a pallet	6
Pallet dimensions	1400 x 1100 mm
In boxes?	possible // 30 pieces/box





The triple ridge barrel is designed to give your roof a rounded 'finishing' effect. It is pressed from ALUZINC 185 metal and available a wide range of colour in granules, satin, brilliance finish to comply with the rest of the roofing materials.)

# **Related** products




# **Specifications**

Length*	1140 mm
Usefull length*	1110 mm
Width*	180 mm
Weight*	1,40 kg
Colours	See colour charts

\* The measurements and the weight may vary slightly by the finish that is added to the accessory.

Pieces per pallet	280
Pieces per row in a pallet	70
Number of rows in a pallet	4
Pallet dimensions	1400 x 1100 mm
In boxes?	possible // 10 pieces/box





The Angle ridge is an accessory designed to give your roof an angled 'finishing' effect.

This accessory is compatible with all of the roofing panels except the Shingle.

It is pressed from ALUZINC 185 metal and available a wide range of colour in granules, satin, brilliance finish to comply with the rest of the roofing materials.

# Application

An angled ridge is for sealing the top courses of the tiles at the ridge of the roof. It can also be used for the hips of the roof.


#### **Specifications**

Length*	1355 mm
Width*	130 mm
Weight*	1,75 kg
Colours	See colour charts

\* The measurements and the weight may vary slightly by the finish that is added to the accessory.

Pieces per pallet	300
Pieces per row in a pallet	66 (36 pieces in first row)
Number of rows in a pallet	5
Pallet dimensions	1400 x 1100 mm
In boxes?	possible // 10 pieces/box





The Angle ridge is designed to give your roof an angled 'finishing' effect.

This accessory is compatible with all of the roofing panels except the Shingle.

It is pressed from ALUZINC 185 metal and available a wide range of colour in granules, satin, brilliance finish to comply with the rest of the roofing materials.

# Application

An angled ridge is for sealing the top courses of the tiles at the ridge of the roof. It can also be used for the hips of the roof.

# **Related products**



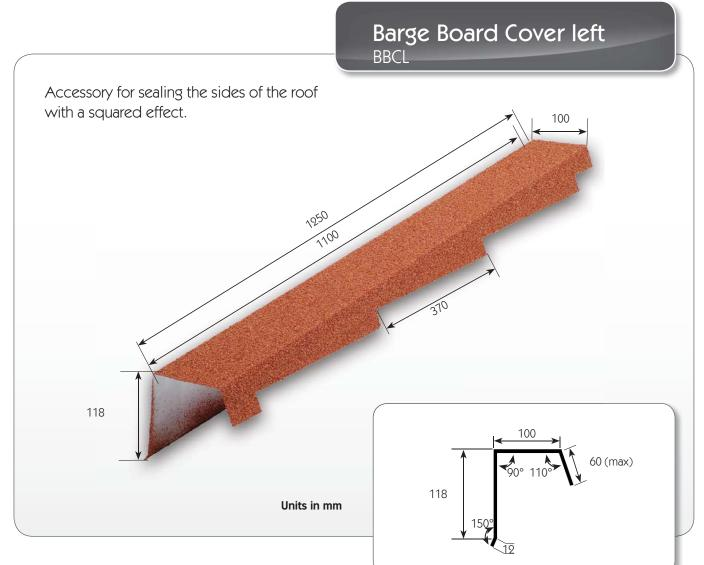
# **Specifications**

Length*	1255 mm
Width*	230 mm
Weight*	2,11 kg
Colours	See colour charts

\* The measurements and the weight may vary slightly by the finish that is added to the accessory.

Pieces per pallet	320
Pieces per row in a pallet	70 (40 pieces in first row)
Number of rows in a pallet	5
Pallet dimensions	1400 x 1100 mm
In boxes?	possible // 10 pieces/box





The barge board cover is designed to give your roof a squared 'finishing' effect.

This accessory is compatible with all of the roofing panels except the Shingle.

It is pressed from ALUZINC 185 metal and available a wide range of colour in granules, satin, brilliance finish to comply with the rest of the roofing materials.

# Application

A barge board cover is for sealing the tiles at the side of the roof.

# **Related products**



# Specifications

1250 mm
1110 mm
100 mm
1,61 kg
See colour charts

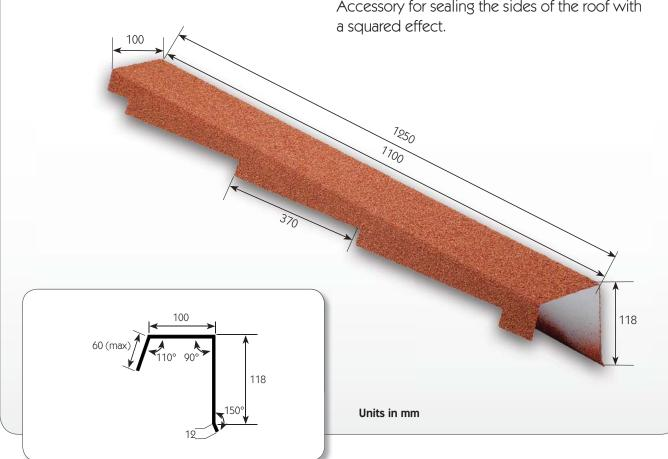
\* The measurements and the weight may vary slightly by the finish that is added to the accessory.

Pieces per pallet	360
Pieces per row in a pallet	90
Number of rows in a pallet	4
Pallet dimensions	1400 x 1100 mm
In boxes?	possible // 10 pieces/box



# Barge Board Cover Right BBCR

Accessory for sealing the sides of the roof with a squared effect.



# **Specifications**

Length*	1250 mm
Usefull length*	1110 mm
Width*	100 mm
Weight*	1,61 kg
Colours	See colour charts

\* The measurements and the weight may vary slightly by the finish that is added to the accessory.

# Packing

Pieces per pallet	360
Pieces per row in a pallet	90
Number of rows in a pallet	4
Pallet dimensions	1400 x 1100 mm
In boxes?	possible // 10 pieces/box

# Design

The barge board cover is designed to give your roof a squared 'finishing' effect.

This accessory is compatible with all of the roofing panels except the Shingle.

It is pressed from ALUZINC 185 metal and available a wide range of colour in granules, satin, brilliance finish to comply with the rest of the roofing materials.


# **Application**

A barge board cover is for sealing the tiles at the side of the roof.

# **Related products**







The barge board cover is designed to give your roof a squared 'finishing' effect.

This accessory is compatible with all of the roofing panels except the Shingle.

It is pressed from ALUZINC 185 metal and available a wide range of colour in granules, satin, brilliance finish to comply with the rest of the roofing materials.

The standard barge board cover can be used for left sided and rightsided covering.

# **Related products**




# Specifications

Length*	1355 mm
Width*	100 mm
Weight*	1,74 kg
Colours	See colour charts

\* The measurements and the weight may vary slightly by the finish that is added to the accessory.

Pieces per pallet	360
Pieces per row in a pallet	90
Number of rows in a pallet	4
Pallet dimensions	1400 x 1100 mm
In boxes?	possible // 10 pieces/box





The cover flashing is designed for sealing the top course of tiles to the ridges.

This accessory is compatible with all of the roofing panels except the Shingle.

It is pressed from ALUZINC 185 metal and available a wide range of colour in granules, satin, brilliance finish to comply with the rest of the roofing materials.

# Application

The cover flashing is installed above the top course of tiles and under the rigde.

# **Specifications**

Length*	1355 mm
Weight*	1,64 kg
Colours	See colour charts

\* The measurements and the weight may vary slightly by the finish that is added to the accessory.

Pieces per pallet	480
Pieces per row in a pallet	60
Number of rows in a pallet	8
Pallet dimensions	1400 x 1100 mm
In boxes?	possible // 10 pieces/box





The cover flashing is designed for sealing the top course of tiles to the ridges.

This accessory is only compatible with Roman.

It is pressed from ALUZINC 185 metal and available a wide range of colour in granules, satin, brilliance finish to comply with the rest of the roofing materials.

# Application

The cover flashing is installed above the top course of tiles and under the rigde.

# **Specifications**

Length*	1275 mm
Weight*	1,64 kg
Colours	See colour charts

\* The measurements and the weight may vary slightly by the finish that is added to the accessory.

Pieces per pallet	_
Pieces per row in a pallet	_
Number of rows in a pallet	_
Pallet dimensions	1400 x 1100 mm
In boxes?	possible // 10 pieces/box





The eave apron is designed to meet a wide range of structural variations for covering the fascia at the bottom course of tile.

This accessory is compatible with all of the roofing panels except the Shingle.

It is pressed from ALUZINC 185 metal and available a wide range of colour in granules, satin, brilliance finish to comply with the rest of the roofing materials.

# Application

The eave apron has to be installed before the laying the tiles on the roof.


#### **Specifications**

Length*	1355 mm
Weight*	1,60 kg
Colours	See colour charts

\* The measurements and the weight may vary slightly by the finish that is added to the accessory.

Pieces per pallet	300
Pieces per row in a pallet	50
Number of rows in a pallet	6
Pallet dimensions	1400 x 1100 mm
In boxes?	possible // 10 pieces/box





The eave apron is designed to meet a wide range of structural variations for covering the fascia at the bottom course of tile.

This accessory is compatible with all of the roofing panels except the Shingle.

It is pressed from ALUZINC 185 metal and available a wide range of colour in granules, satin, brilliance finish to comply with the rest of the roofing materials.

# Application

The eave apron has to be installed before the laying the tiles on the roof.

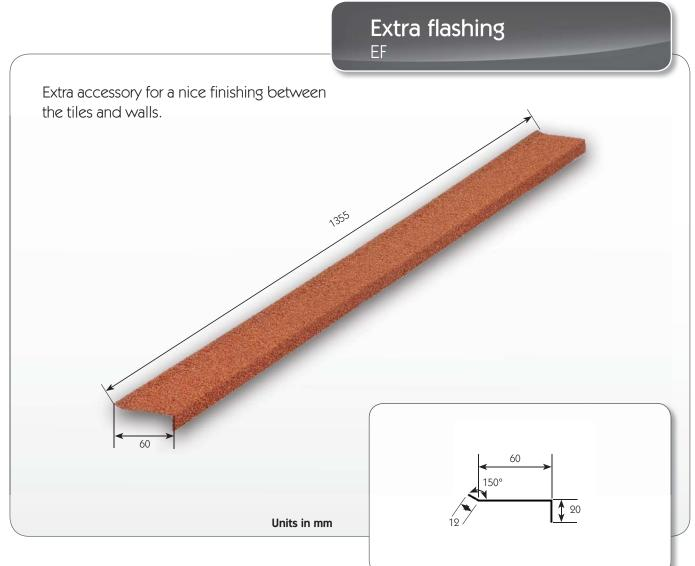
# **Specifications**

Length*	1355 mm
Weight*	1,20 kg
Colours	See colour charts

\* The measurements and the weight may vary slightly by the finish that is added to the accessory.

Pieces per pallet	360
Pieces per row in a pallet	60
Number of rows in a pallet	6
Pallet dimensions	1400 x 1100 mm
In boxes?	possible // 10 pieces/box





The Extra flashing is designed for sealing the roof edge and a wall.

This accessory is compatible with all of the roofing panels except the Shingle.

It is pressed from ALUZINC 185 metal and available a wide range of colour in granules, satin, brilliance finish to comply with the rest of the roofing materials.

# Application

The extra flashing can be used on left or right side.


# **Specifications**

Length*	1255 mm
Width*	68 mm
Weight*	0,68 kg
Colours	See colour charts

\* The measurements and the weight may vary slightly by the finish that is added to the accessory.

Pieces per pallet	300
Pieces per row in a pallet	50
Number of rows in a pallet	6
Pallet dimensions	1400 x 1100 mm
In boxes?	possible // 10 products/box





# Application

A flat sheet can be used to replace standard accessories by taylor made accessories.


# Specifications

Length*	1372 mm
Width*	455 mm
Weight*	2,95 kg
Colours	See colour charts

\* The measurements and the weight may vary slightly by the finish that is added to the accessory.

Pieces per pallet	300
Pieces per column in a pallet	150
Number of columns in a pallet	2
Pallet dimensions	1400 x 1100 mm
In boxes?	possible // 10 products/box





#### Application

A flat sheet can be used to replace standard accessories by taylor made accessories.

# Specifications

Length*	2000 mm
Width*	455 mm
Weight*	4,33 kg
Colours	See colour charts

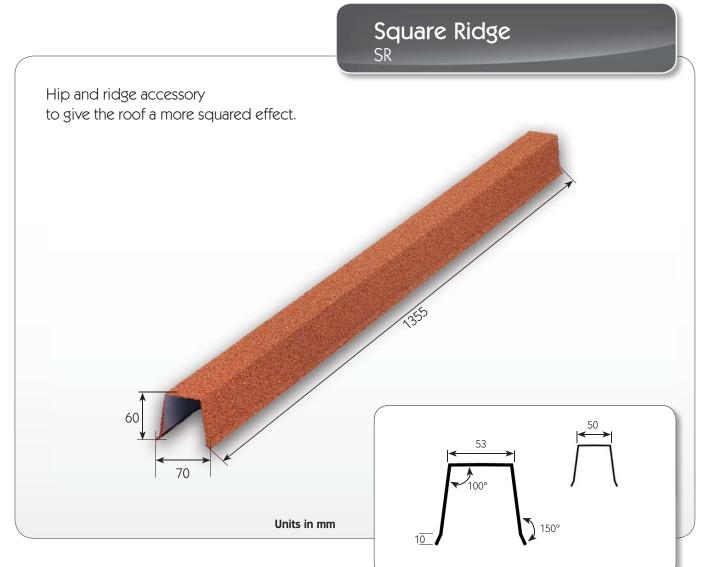
\* The measurements and the weight may vary slightly by the finish that is added to the accessory.

#### Packing

Pieces per pallet	200
Pieces per column in a pallet	100
Number of columns in a pallet	2
Pallet dimensions	1400 x 2200 mm
In boxes?	not possible

PRODUCT DATA SHEET **FLAT SHEET EXTRA LARGE** DATASHEET\_FSXL\_1.04





The Square ridge is designed to give your roof a squared 'finishing' effect.

This accessory is compatible with all of the roofing panels except the Shingle.

It is pressed from ALUZINC 185 metal and available a wide range of colour in granules, satin, brilliance finish to comply with the rest of the roofing materials.

# Application

An squared ridge is for sealing the top course of the tiles at the ridge of the roof. It can also be used for the hips of the roof.

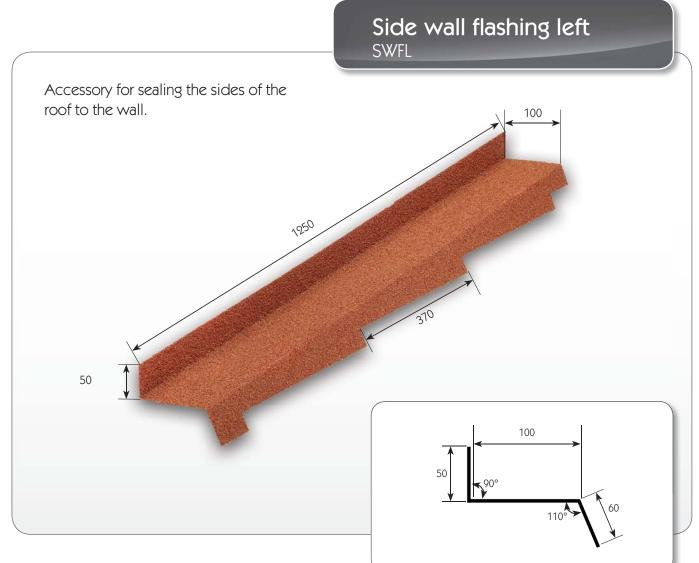
# **Specifications**

Length*	1355 mm
Width*	70 mm
Weight*	1,20 kg
Colours	See colour charts

\* The measurements and the weight may vary slightly by the finish that is added to the accessory.

Pieces per pallet	560
Pieces per row in a pallet	90
Number of rows in a pallet	6
Pallet dimensions	1400 x 1100 mm
In boxes?	possible // 10 products/box





The leftsided wall flashing is designed to make a nice finish between your roof and the wall that is next to it.

This accessory is compatible with all of the roofing panels except the Shingle.

It is pressed from ALUZINC 185 metal and available a wide range of colour in granules, satin, brilliance finish to comply with the rest of the roofing materials.

# Application

A side wall flashing is for sealing the tiles at the side of the roof to the wall.

# **Specifications**

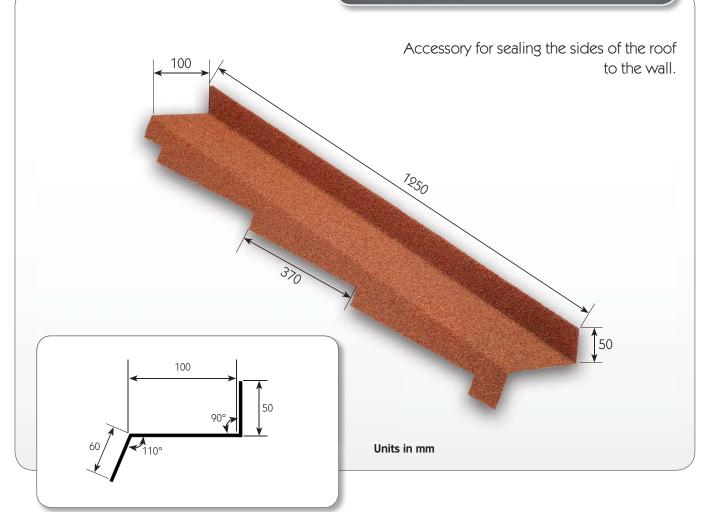
Length*	1250 mm
Usefull length*	1100 mm
Width*	100 mm
Weight*	1,20 kg
Colours	See colour charts

\* The measurements and the weight may vary slightly by the finish that is added to the accessory.

Pieces per pallet	360
Pieces per row in a pallet	60
Number of rows in a pallet	6
Pallet dimensions	1400 x 1100 mm
In boxes?	possible // 10 pieces/box



# Side wall flashing right



# **Specifications**

Length*	1250 mm
Usefull length*	1100 mm
Width*	100 mm
Weight*	1,20 kg
Colours	See colour charts

\* The measurements and the weight may vary slightly by the finish that is added to the accessory.

#### Packing

Pieces per pallet	360
Pieces per row in a pallet	60
Number of rows in a pallet	6
Pallet dimensions	1400 x 1100 mm
In boxes?	possible // 10 pieces/box

# Design

The rightsided wall flashing is designed to make a nice finish between your roof and the wall that is next to it.

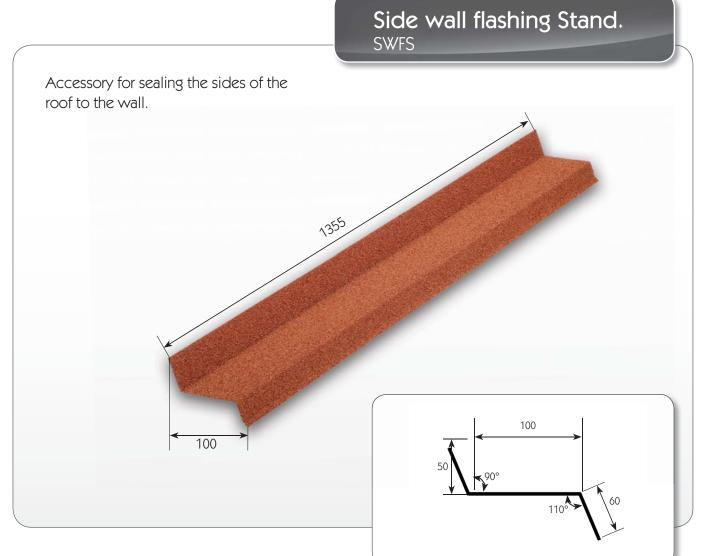
This accessory is compatible with all of the roofing panels except the Shingle.

It is pressed from ALUZINC 185 metal and available a wide range of colour in granules, satin, brilliance finish to comply with the rest of the roofing materials.

# Application

A side wall flashing is for sealing the tiles at the side of the roof to the wall.





The standard wall flashing is designed to make a nice finish between your roof and the wall that is next to it.

This accessory is compatible with all of the roofing panels except the Shingle.

It is pressed from ALUZINC 185 metal and available a wide range of colour in granules, satin, brilliance finish to comply with the rest of the roofing materials.

# Application

A side wall flashing is for sealing the tiles at the side of the roof to the wall.

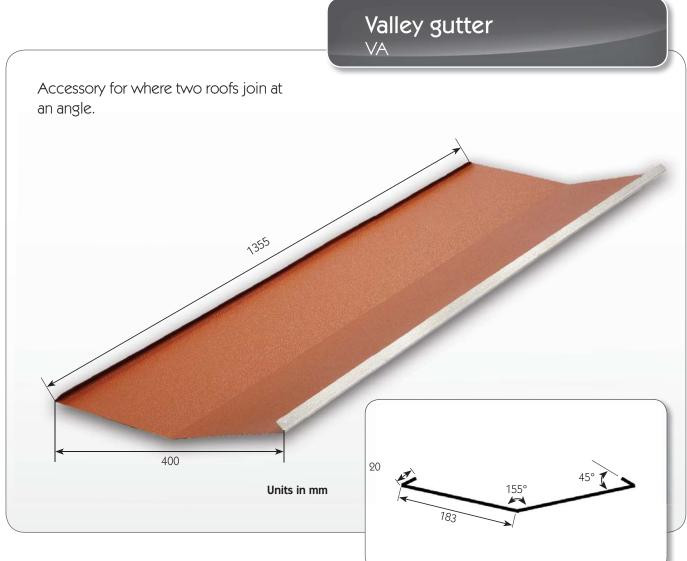
# Specifications

Length*	1365 mm
Weight*	1,31 kg
Colours	See colour charts

\* The measurements and the weight may vary slightly by the finish that is added to the accessory.

Pieces per pallet	360
Pieces per row in a pallet	60
Number of rows in a pallet	6
Pallet dimensions	1400 x 1100 mm
In boxes?	possible // 10 pieces/box





A roof valley is designed area where two adjacent roof sections meet, usually at a 90-degree angle. Water runoff funnels into this valley from both roof sections.

This accessory is compatible with all of the roofing panels.

The valley is pressed from ALUZINC 185 metal and available in painted (no granules) colours.

# Application

A valley is nailed down at the edges on both roof sections.

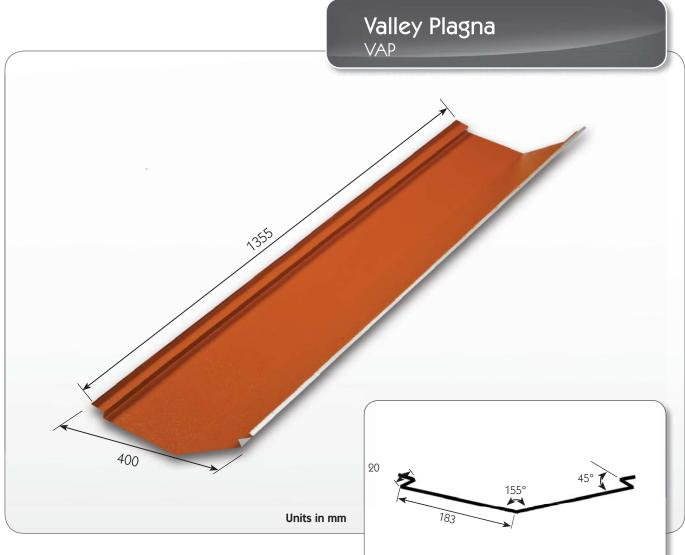
# **Specifications**

Length*	1355 mm
Width*	400 mm
Weight*	2,30 kg
Colours	See colour charts

\* The measurements and the weight may vary slightly by the finish that is added to the accessory.

Pieces per pallet	150
Pieces per column in a pallet	50
Number of columns in a pallet	3
Pallet dimensions	1400 x 1100 mm
In boxes?	not possible





A roof valley plagna is designed area where two adjacent roof sections meet, usually at a 90-degree angle. Water runoff funnels into this valley from both roof sections.

This accessory is compatible with all of the roofing panels.

The valley is pressed from ALUZINC 185 metal and available in painted (no granules) colours.

# Specifications

Length*	1355 mm
Width*	400 mm
Weight*	2,30 kg
Colours	See colour charts

\* The measurements and the weight may vary slightly by the finish that is added to the accessory.

Pieces per pallet	150
Pieces per column in a pallet	50
Number of columns in a pallet	2
Pallet dimensions	1400 x 1100 mm
In boxes?	possible // 10 pieces/box